

The report was prepared by Dom Maklerski BDM at the request of the WSE as part of the Exchange's Analytical Coverage Support Programme 2020 2021 Analyst: Price [PLN] 15,0 Krzysztof Tkocz krzvsztof.tkocz@bdm.pl MC [mln PLN] 40.0 EV/EBITDA tel.: (+48) 516 086 705 EV/EBIT P/BV 5.5 4.3

Last recommendation BDM: BUY with target price 33,7 PLN/share (2022/04/13) LINK

BDM Comment: The company's results for Q2'22 are below expectations, therefore we perceive them negatively. Despite the premiere of its first own game ("Aircraft Carrier Survival"), released in a "new team", the company recorded another weak quarter in terms of results. On the level of revenues, CFG generated PLN 1.2 million in revenues in the discussed period (+ 110.5% y/y), of which PLN 1.3 million from sales revenues, incl. in connection with the premiere of "ACS", this item was reduced by the change in the status of products, which amounted to -0.1 million PLN (vs + 0.5 million PLN in 1Q'22). In our forecasts, we expected sales of "ACS" at the level of approx. 30 thousand. copies in Q2'22 and we stick to this number, but we estimate that the revenue per copy is lower than our previous forecasts. In the period under review, operating expenses decreased by 1.7% y/y and increased by 31.6% q/q to PLN 1.5 million. As usual, the highest cost is related to the production of games - the costs of external services increased by 18.2% y/y and by 45.5% q/q to PLN 0.6 million, and salaries decreased by approx. 16.4% y/y, and increased q/q by 22.3% to PLN 0.6m. On the EBITDA level, the company posted a loss of PLN 0.2m (vs. PLN 0.9m loss a year ago), EBIT was PLN -0.2m, and the net loss was PLN 0.3m (vs. PLN 0.4m losses in Q2'21). In 2Q'22, net cash flow from operating activities amounted to -0.5 million PLN. At the end of June 22, the company had PLN 0.9m in cash, i.e. PLN 0.6m less q/q. The company in 2022. plans to release games such as: "Deadwater Saloon", "Handyman Corporation" or "Colonize". The final version of the game "House Flipper City" will be ready next year (we were hoping for a debut in 2022 i EA). Attention is drawn to the date that appears next to the game "Stargate Timekeepers", i.e. 2022/23, which may indicate that the game will not appear as previously announced, in the summer of '22 and will not debut until 2023, which we perceive negatively.

Q2'22 results [mln PLN]

	Q2'21	Q2'22	change y/y	Q2'22F BDM	dev.	H1'21	H1'22	change y/y
Sales	0,6	1,2	110,5%	1,8	-33,1%	1,6	2,1	37,5%
Gross profit	-0,9	-0,3	-	0,4	-	-1,1	-0,4	-
Other op.income/expenses	0,0	0,0	-	0,0	-	0,0	0,0	-
EBITDA	-0,9	-0,2	-	0,4	-	-1,1	-0,4	-
EBIT	-0,9	-0,2	-	0,4	-	-1,1	-0,4	-
Financial inome/expense, net	0,4	-0,1	-	0,0	-	0,4	0,0	-
Profit before tax	-0,5	-0,3	-	0,4	-	-0,8	-0,5	-
Net profit	-0,4	-0,3	-	0,4	-	-0,5	-0,4	-
Gross margin	-160,6%	-21,7%		23,6%		-72,3%	-20,1%	
EBITDA margin	-158,8%	-19,4%		24,3%		-70,6%	-18,3%	
EBIT margin	-160,7%	-20,5%		23,6%		-72,4%	-19,4%	
Net margin	-62,4%	-23,3%		23,2%		-34,0%	-19,4%	

Source: BDM S.A., company

- In 2Q'22, the company generated PLN 1.2 million in revenues (+ 110.5% y / y), of which PLN 1.3 million from sales revenues, incl. in connection with the premiere of "ACS", this item was reduced by the change in the status of products, which amounted to -PLN 0.1m (vs PLN 0.5m in Q1'22).
- In the period under review, operating expenses decreased by 1.7% y / y and increased q / q by 31.6% to PLN 1.5 million. As usual, the highest cost is related to the production of games the costs of external services increased by 18.2% y / y and by 45.5% q / q to PLN 0.6 million, and salaries decreased by approx. 16.4% y / y, and increased q / q by 22.3% to PLN 0.6m.
- On the EBITDA level, the company posted a loss of PLN 0.2m (vs. PLN 0.9m loss a year ago), EBIT was PLN -0.2m, and the net loss was PLN 0.3m (vs. PLN 0.4m). PLN loss in Q2'21).
- Over the past quarter, "products and semi-finished products in progress" decreased q / q by PLN 0.1 million to the level of PLN 4.7 million, and "finished products" fell by PLN 0.4 million to PLN 1.7 million.
- In 2Q'22, net cash flows from operating activities amounted to -0.5 million PLN. At the end of June 22, the company had PLN 0.9m in cash, i.e. PLN 0.6m less q / q.
- At the end of June '22, at CreativeForge Games, converted into full-time jobs, there were no people employed under a contract of employment, but she employed 9 people under civil law contracts and one person from the management board employed with the title of calling. In total, in the group, converted into full-time jobs, there were no people employed on the basis of an employment contract, 2 people were employed due to appoint ments and 42 people on the basis of civil law contracts.
- At the beginning of 2Q'22, the company presented players with a demo version of the game "House Flipper City". The final version of the game will probably be ready next year. The second demo that CFG managed to prepare concerned the game Deadwater Saloon. The prologue of this game is also planned to be released in the middle of Q3'22. This will be the introduction of players to the final product. The full version of the game will be available on Steam later this year.



- "HandymanCorporation" the production phase is currently underway and the game is currently being tested for optimization. The planned release date is 4Q'22. Before this happens, however, the company plans to release a demo version this quarter to collect free player feedback and possible ideas for improving the gameplay.
- "MyHotel" the pre-production stage was completed and CFG moved to the production stage. Errors and elements that lower performance are removed
 on an ongoing basis. The production is not endangered, currently analyzes are being carried out examining the direction in which the marketing of the game
 should go, and an appropriate publishing window is being sought to maximize premiere profits.
- In addition to the demo versions, players had the opportunity to see the trailer for the game "Colonize". CFG plans to release the full game in Q4'22.
- The company focuses this quarter on maximizing the efficiency of the production team, optimizing production stages and managing the team. Appropriate procedures have been created to quickly identify potential errors related to adding new features and mechanics to games, while at the same time improving the error reporting system and identifying them, and thus faster removal by testing teams.

Gra	Planowany termin premiery gry
Deadwater Sallon	IVQ 2022
House Flipper City	2022/2023
Stargate: Timekeepers (nazywana wcześniej Projekt X)	2022/2023
Projekt Y (współpraca z Slitherine Software UK LTD)	2022
Handyman Corporation	IVQ2022
My Hotel	IVQ2022
Black Gold	IIQ2023
Orc Warchieff	2023
Gnomepunk	2023
Builders of Greece	2023
Gimle	2024
Monsters Domain	2023
Once upon a Time Life	2023
Builders of Egypt	TBA
City of Atlantis	2023

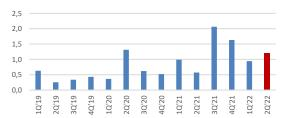
Źródło: company

Results in previous quarters [mln PLN]

Results Q [mln PLN]	1Q'19	2Q'19	3Q'19	4Q'19	1Q'20	2Q'20	3Q'20	4Q'20	1Q'21	2Q'21	3Q'21	4Q'21	1Q'22	2Q'22	2018	2019	2020	2021
Sales	0,6	0,3	0,3	0,4	0,4	1,3	0,6	0,5	1,0	0,6	2,1	1,6	0,9	1,2	3,7	1,6	2,8	5,3
Gross profit	-0,1	0,0	0,0	0,1	-0,1	0,5	-0,1	-0,5	-0,2	0,9	0,0	-0,4	-0,2	-0,3	-0,5	-0,1	-0,2	0,3
Other op.income/expenses	0,0	0,0	0,0	0,0	0,0	0,0	0,0	-1,0	0,0	0,0	-0,2	0,0	0,0	0,0	-0,2	0,0	-1,0	-0,2
EBITDA	-0,1	0,0	0,0	0,0	-0,1	0,5	-0,1	-1,5	-0,2	-0,9	0,1	-0,4	-0,2	-0,2	-0,6	-0,1	-1,2	-1,5
EBIT	-0,1	0,0	0,0	0,0	-0,1	0,5	-0,1	-1,5	-0,2	-0,9	0,0	-0,4	-0,2	-0,2	-0,7	-0,2	-1,2	-1,5
Profit before tax	-0,1	-0,1	0,0	0,0	-0,1	0,5	0,3	-0,7	-0,2	-0,5	0,2	-0,4	-0,1	-0,3	-0,9	-0,2	0,0	-1,0
Net profit	-0,1	-0,1	0,0	0,0	-0,1	0,5	0,3	-0,6	-0,2	-0,4	0,3	-0,3	-0,1	-0,3	-0,9	-0,2	0,1	-0,5
Sales change y/y					-42,2%	416,1%	84,0%	20,6%	172,4%	-56,4%	234,6%	213,6%	-5,7%	110,5%		-55,7%	70,6%	86,8%
Net profit change y/y					-42,270	-	-	-	-	-30,470	-	-	-3,776	-		-33,776	-	-
Gross margin	-17,4%	-18,4%	-10,8%	17,3%	-34,2%	40,8%	-15,1%	-100,4%	-21,2%	160,6%	1,9%	-25,9%	-18,0%	-21,7%	-13,4%	-7,1%	-7,3%	6,2%
EBITDA margin	-13,6%	8,4%	-2,2%	-2,7%	-32,9%	41,5%	-13,7%	-288,2%	-19,6%	-158,8%	2,6%	-25,6%	-16,9%	-19,4%	-15,1%	-5,1%	-41,1%	-27,9%
EBIT margin	-16,7%	0,8%	-8,9%	-4,0%	-35,7%	40,8%	-15,1%	-290,7%	-21,4%	-160,7%	1,9%	-26,0%	-18,1%	-20,5%	-18,0%	-9,1%	-42,6%	-28,9%
Net margin	-8,2%	-45,9%	-2,8%	3,1%	-35,0%	39,6%	48,8%	-122,2%	-17,5%	-62,4%	13,9%	-18,7%	-14,5%	-23,3%	-23,4%	-10,0%	2,1%	-10,5%

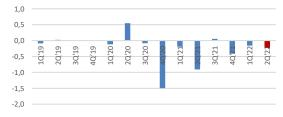
Źródło: BDM S.A., company

Sales [mln PLN]



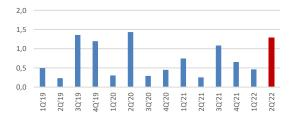
Źródło: Dom Maklerski BDM S.A., company

EBITDA [mln PLN]



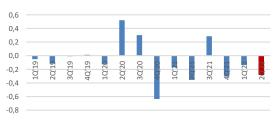
Źródło: Dom Maklerski BDM S.A., company

Revenue from the sale of products [mln PLN]



Źródło: Dom Maklerski BDM S.A., company

Net profit [mln PLN]



Źródło: Dom Maklerski BDM S.A., company



ANALYST COMMENT – **CFG**Q2'22 RESULTS

2022/08/16, 13:15 CEST

RESEARCH DEPARTMENT:

Maciej Bobrowski

Director

tel. (032) 208 14 12

e-mail: maciej.bobrowski@bdm.pl

strategy, industry, media/entertainment, TMT

Krzysztof Pado

Deputy Director

Investment Adviser

tel. (032) 208 14 35

e-mail: krzysztof.pado@bdm.pl

oil&gas, construction, building materials, real estate

Krzysztof Tkocz

Analyst

tel. (032) 208 14 38

e-mail: krzysztof.tkocz@bdm.pl

gaming

Anna Madziar

Junior analyst

tel. (032) 208 14 35

e-mail: anna.madziar@bdm.pl

Kajetan Sroczyński

Junior analyst

tel. (032) 208 14 38

e-mail: kajetan.sroczynski@bdm.pl

Explanations of terminology:

EBIT - earnings before interest and tax

EBITDA — earnings before interest, taxes, depreciation, and amortization

Net debt – interest bearing debt minus cash and equivalents

WACC - weighted average cost of capital

CAGR - cumulative average annual growth

EPS - earnings per share

DPS - dividend per share CEPS - net profit plus depreciation per share

EV – market capitalization plus interest bearing debt minus cash and equivalents

EV/S – market capitalization / sales

EV/EBITDA – EV / sales

P/EBIT – market capitalization / EBIT

 ${\sf MC/S-market\ capitalization\ /\ sales}$

$$\label{eq:percentage} \begin{split} \text{P/E} &- \text{market capitalization / net profit} \\ \text{P/BV} &- \text{market capitalization / book value} \end{split}$$

P/CE - market capitalization / net profit plus depreciation

ROE – net profit / equity

ROA - net income / assets

Gross margin - gross profit on sales / sales

EBITDA margin – EBITDA / sales

EBIT margin – EBIT / sales

Net margin – net profit / sales

Explanation of ratings:

Buy – we believe that the security will reach the target price in the recommended period, which significantly exceeds the current market price (at least + 15%);

Accumulate – we believe that the security will reach the target price in the recommended period, which exceeds the current market price (in the range of +5 to + 14.99%);

 $Hold-we \ believe \ that \ a \ security \ in \ the \ recommended \ period \ will \ fluctuate \ around \ the \ target \ price, \ which is close to the current market \ price \ (in \ the \ range \ from \ -4.99\% \ to \ +4.99\%);$

Reduce-we believe that the security will reach the target price in the recommended period, which is lower than the market price (range of decline from 5% to 14.99%);

Sell – we believe that a security in the recommended period will reach the target price, which is significantly

lower than the market price (suggested erosion of the value exceeds 15%).

Target price – the theoretical price which, in our opinion, should reach a security in the recommended period, This price is the result of the company's value (eg based on DCF, comparative and other valuations), market conditions and the industry as well as other factors subjectively considered by the analyst.

Recommendations made by BDM are binding for 12 months from the issue date or until the target level is reached, unless they are updated during this period of time.

INSTITUTIONAL SALES DEPARTMENT:

Leszek Mackiewicz

Director

tel. (022) 62-20-848

e-mail: leszek.mackiewicz@bdm.pl

Tomasz Ilczyszyn

tel. (022) 62-20-854

e-mail: tomasz.ilczyszyn@bdm.pl

Maciej Fink-Finowicki

tel. (022) 62-20-855

e-mail: maciej.fink-finowicki@bdm.pl

Piotr Komorowski

tel. (022) 62-20-851

e-mail: piotr.komorowski@bdm.pl

Ratings and	price	targets	history	:

rating	price	previous	previous target	report date	report date	price	WIG	
rating	target	rating	price	report date	(hour)		WIG	
Buy	33,7	buy	39,0	13.04.2022*	07:00 CEST	29,0	63 863	
Buy	39,0			17.08.2021*	08:00 CEST	33,5	68 812	

^{*} The report was prepared by Dom Maklerski BDM at the request of the WSE as part of the Exchange's Analytical Support Programme.

Distribution of BDM's recommendations in Q3'22*:

, distribution of BDM's recommendations for the companies which BDM has supplied with investment banking services within the last 12 months

	number	%	number	%
Buy	1	33%	2	100%
Accumulate	2	67%	0	0%
Hold	0	0%	0	0%
Reduce	0	0%	0	0%
Sell	0	0%	0	0%

^{*} detailed list of all analytical reports (recommendations) published by BDM during the last 12 months and information on the numbers of issuers to which BDM has supplied services of investment firms set out in Sections A and B of Annex I to Directive 2014/65/EU is included in a cyclical "Monthly Report" or at www.bdm.pl



ANALYST COMMENT - CFG O2'22 RESULTS

2022/08/16, 13:15 CEST

This report (hereinafter also referred to as an analysis, a document) has been prepared in compliance with Regulation (EU) No. 596/2014 of the European Parliament and of the Council of 16 April 2014 (on market abuse), Commission Delegated Regulation (EU) 2016/958 and Commission Delegated Regulation (EU) 2017/565. The report constitutes an investment research within the meaning of art. 36 §1 of Commission Delegated Regulation (EU) 2017/565

The report has been prepared by Dom Maklerski BDM S.A. (hereinafter BDM S.A.) within the Exchange Analytical Coverage Support Programme (https://www.gpw.pi/gpwpa). BDM S.A. is a party to the "Agreement on the provision of analytical report services" concluded with the Warsaw Stock Exchange Company ("GPW"), on the basis of which BDM provides services of analytical coverage of the Issuer for the term of the Agreement. Under the agreement BDM obtains remuneration from GPW. All materials prepared by BDM within the framework of co-operation are available at https://www.bdm.pl/program-wsparcia-pokrycia-analitycznego-gpw
The report has been prepared and made available for distribution by BDM.

GPW shall be a copyright holder to this report from the date of its publication. The report can be published and made available without limitation by GPW through any mass communication media as decided

This report does not constitute an investment, legal, accounting advice or any other, and BDM shall not be responsible for damages arising from or connected with the use of the data presented in the report or the use of any elements of the report by recipients. The report or any copy of it cannot be disseminated, directly or indirectly, in the United States, Canada, Australia or Japan, or transmitted to citizens or residents of a state where its distribution can restricted by law, which does not limit the possibility of publishing the report on internet websites of the Issuer, BDM or GPW. Persons who disseminate this document should be aware of the necessity to comply with such restrictions.

The document can be intended for professional or institutional customers of BDM as well as for other BDM qualified customers entitled to receive general recommendations based on agreements for brokerage services. This report can also reach other entities through media distribution channels based on a decision of the manager of the analysis department. The fact that a recipient has obtained this

report does not mean that he shall be treated as a BDM customer. The compilation cannot be published or copied without a prior written consent of BDM.

Persons who will receive this report and who are not professional customers or qualified investors should consult an independent financial advisor before making any investment decision based on this analysis in order to obtain any necessary and crucial explanations concerning the contents of this analysis.

To prepare this analytical report BDM has not considered individual needs or situations of customers. BDM is not obliged to guarantee that a financial instrument or financial instruments covered by this report are appropriate for a given investor.

Opinions of an analyst and any recommendations included in this report neither constitute an investment, legal, accounting or tax advice or a statement that any investment strategy is adequate or appropriate because of individual circumstances concerning the customer, nor constitute personal recommendation.

The analysis is for information purposes only and does not constitute an advertisement or an offer or an invitation to subscribe or purchase financial instruments.

An investor should be aware that each investment decision in the capital market is subject to numerous risks that finally can result in a financial loss suffered by him. The return rate on individual investments can fluctuate depending on various factors beyond the control of the investor. Therefore, a customer who makes a single investment decision should not only check currency and correctness of individual assumptions made by the analyst in the report but also to have an independent assessment and own analysis (also based on scenarios other than the ones presented in the report) taking into consideration the level of acceptable risk. When deciding on activity on the capital market the Investor should take into consideration the fact that the investment portfolio structure (diversification of investment through possessing more than one financial instrument) can reduce risk exposure to an individual instrument bringing a negative rate of return in a given period. At the same time, however, it can lead to limitation of a positive rate of return the investor could achieve in the case of a single financial instrument in a given time period. The investor should be aware that the investment portfolio structure and any investment strategy for the stock market do not guarantee the achievement of a positive rate of return and do not protect him against final loss.

For the first time this report has been made available to the public on 16.08.2022 (13:15 CEST). Date of preparing the report is the date of making it accessible. Before the recommendation was made accessible, information included in it had been confidential.

The prices of the financial instruments listed in the document have been taken from the real-time pricing as provided by Bloomberg. Data concerning financial instrument prices used in the report could be

loaded to 24 hours before the moment of completing the report.

Detailed list of all analytical reports (recommendations) published by BDM during the last 12 months is included in a cyclical "Monthly Report".

In the opinion of BDM this report has been prepared observing principles of methodological correctness and objectivity on the basis of sources available to the public which BDM considers reliable. The sources of information used in recommendation are all data related to financial instruments concerned and available to an analyst, including current and periodic reports of the company, current and periodic reports of entities used for comparative valuation, business reports, press releases and other. However, BDM S.A., in no case, guarantees the accuracy and completeness of this report, in particular should sources on the basis of which the report was prepared prove to be inaccurate, incomplete or not fully consistent with the facts. The forecasts presented in the report are solely based on the analysis made by BDM without consultations with companies or other entities and are based on a number of assumptions which could prove to be wrong in the future. BDM does not guarantee that the presented forecasts will prove right.

Recommendations made by BDM are binding for 12 months from the issue date or until the target level is reached, unless they are updated during this period of time.

Any opinions, forecasts or estimates made in the report are merely an expression of analyst assessment as of the day of preparation of the report and at any moment they can be changed without notice.

BDM does not guarantee that the opinions or assumptions made by an analyst/analysts and included in this report are compatible with other analysis prepared by BDM. BDM updates issued recommendations depending on the market situation and analyst assessment, and the frequency of such updates is not defined.

According to BDM this report has been made with due diligence and reliability. However, BDM shall not be held liable for any damages incurred as a result of decisions made on the basis of information

included in this report.

The report was not transferred to the issuer prior to its publication.

An analyst (analysts) preparing this document receives a fixed remuneration and the BDM Management Board has the right to grant them additional remuneration. Additional remuneration may indirectly depend on the results of other services offered by BDM, including investment banking services, but it shall not depend directly on financial results resulting from other services, including financial banking, which have been or could have been reached by BDM.

The investor should assume that BDM employees or proxies or shareholders may hold long or short positions in the issuer's shares or other financial instruments related to the issuer's shares; this particularly concerns the situation of holding not more than 5% of the capital, and they may also carry out transactions on them as proxies.

Each of the above-mentioned persons could carry out transaction relating to the financial instruments concerned prior to this publication. At the same time, however, the instruments concerned are entered in the restrictive list for employees of the Analysis Department immediately at the start of work on the report.

We have not identified significant conflicts of interest between BDM and persons associated with BDM and the financial instrument issuer. If a conflict of interest arises BDM shall manage it by applying the

- reprinciples defined in the "Policy of management of conflicts of interest at the BDM S.A.". We point out that as for 16.08.2022:

 BDM states and assures that BDM is not involved financially in financial instruments of the Issuer.
 - BDM is not a holder of net long or short positions exceeding the threshold of 0,5 % of the total issued share capital of the issuer,
 - The person that participated in preparing recommendation is not a holder of net long or short positions exceeding the threshold of 0,5 % of the total issued share capital of the issuer, The issuer does not hold shares exceeding 5 % of the BDM issued share capital,

 - BDM is not a market maker or liquidity provider in the financial instruments of the issuer,
 - BDM has not been lead manager or co-lead manager over the previous 12 months of any publicly disclosed offer of financial instruments of the issuer;
 - BDM is not a party to an agreement with the issuer relating to the provision of investment banking services pursuant to art. 69 §2 and 4 of the Act on Trading in Financial Instruments dated 25th July
 - BDM is not a party to an agreement with the issuer relating to the provision of investment banking services pursuant to section A and B od Annex I to the Directive 2014/65/EU of the European
 - Parliament and of the Council (hereinafter the Directive 2014/65/EU),
 BDM is not a party to an agreement with the issuer relating to the production of the recommendation,
 - There is other significant financial interest that BDM or its related affiliates have in relation to the issuer of financial instruments*
 There are no significant connections between BDM or its related affiliates and the issuer of financial instruments,

 - The person affiliated with BDM who was involved in the preparation of recommendations did not receive or purchase the shares of the issuer, to whom the recommendation relates directly or indirectly, prior to public offering of such shares,
 - The person affiliated with BDM who was involved in the preparation of recommendations declares that they respect internal regulations and are subject to organizational and technical solutions and information barriers established by BDM to eliminate any conflicts of interest concerning recommendations and to avoid them,
 - The person affiliated with BDM who was involved in the preparation of recommendations was not rewarded in any form by the issuer, to whom the recommendation relates directly or indirectly, or was not directly connected with any possible transactions concerning services defined in art. 69 §2 and 4 of the Act on Trading in Financial Instruments dated 25th July 2005.

According to the best knowledge of the party recommending upon the publication of the report there are no other connections between BDM and the company described in this report that the party preparing this report would know of. However, the investor should be aware that the list disclosing conflicts of interest is long and that in the future there may occur situations leading to conflicts of interest which have not been identified or disclosed at the moment of publication of the report concerned. Especially, the investor should assume that BDM may submit an offer for services to a company or other

*BDM is a party to the "ANALYTICAL REPORT PREPARATION AGREEMENT" concluded with the WSE.

BDM is subject to supervision by the Polish Financial Supervision Commission

ocument is a summary of a full version of the report prepared in Polish. In case of any disputes the Polish version shall prevail