

2022/10/03, 12:55 CEST

The report was p	repared by Dom M	Taklerski BDM at the reque	est of the \	WSE as part o	f the Exchange's Analytical Coverage Support Programme
			2020	2021	
Price [PLN]	21,1	P/E	-	-	<u>Analyst:</u> Krzysztof Tkocz
MC [mln PLN]	370,2	EV/EBITDA MSSF 16	67,5	8,4	krzysztof.tkocz@bdm.pl tel.: (+48) 516 086 705
		EV/EBIT MSSF 16	-	-	
		P/BV	1,8	4,2	

Last recommendation BDM: ACCUMULATE with target price 25,3 PLN/share (2022/07/11) LINK

BDM Comment: positive. In Q2'22, the company generated PLN 602.6m in revenues (+ 170.6% y/y), and the number of flights performed significantly increased y/y (the significant increase in revenues compared to 2021 was related to the receding Covid pandemic -19 and the contracting in 2022 suggests that Poles willingly return to planning holidays abroad after the restrictions are lifted). In the area of air services. the company generated PLN 587.2 million of turnover (+ 176.4% y/y), and in the part of in-flight sales, PLN 15.4 million (+ 51.0% y/y). In the discussed period, the cost of sales increased by 133.4% y/y to the level of PLN 533.9 million, and the main factor contributing to the higher level of costs compared to the corresponding period of the previous year is primarily the increase in the costs of materials and energy consumption (+243,1% y/y) due to the greater number of air operations performed. Due to significantly lower costs of external services in 2Q'22 = PLN 184.1 million compared to our expectations, the company generated an EBIT of PLN 58.6 million vs. -PLN 26.5 million, which we assess positively. Enter Air's EBITDA in 2Q'22 amounted to PLN 112.5 million (+ 150.4% y/y). The company's financial balance was at the level of -PLN 95.4m (of which PLN -74.7m were foreign exchange differences from the balance sheet valuation), which is significantly higher than our expectations, which on the other hand had a negative impact vs the deviation from our forecasts . In addition, the result was burdened with a loss on the result of the settlement of entities accounted for using the equity method (PLN -1.7 million - applies to Chair Airlines AG). In the reporting period, the company generated a net profit of PLN -31.0m. In 2Q'22, cash flow from operating activities amounted to PLN 209.2 million (compared to PLN 67.4 million in the previous year), CF investment = PLN -1.4 million, and CF financial = PLN -131.7 million. At the end of June 22, the group had PLN 284.0m in cash (+ PLN 81.8m q/q). With effect as at August 31, 2022, preferential loans for the total amount of PLN 57.0 million were canceled. In addition, Enter signed subsequent annexes changing lease agreements, which mainly concerned changes in the company's schedules and rules regarding the method of calculating lease payments during the COVID-19 pandemic. The agreements are designed to reduce the financial burden for the group in the period when the sales revenues are significantly lower. Payments to lessors in 2H'22 and 2023 are estimated at PLN 135 million (\$ 30 million) and PLN 262 million (\$ 59 million), respectively. According to the company, during the crisis, foreign customers no longer look at the carrier's origin, but at the price for the service, and because Enter is a lowcost carrier, it currently has an advantage over foreign competition and wins many tenders with lower prices and higher quality of services. In line with the company's expectations, the summer season was operationally better than the record years before the pandemic - positive. In the summer season, the company used the entire available fleet of 25 aircraft (23 Boeing 737-800 aircraft and 2 737 MAX 8 aircraft) and two additional machines rented on a wet-lease basis

Q2'22 results [mln PLN]

	2Q'21	2Q'22	change y/y	2Q'22F BDM	dev.	1H'21	1H'22	change y/y
Sales	222,7	602,6	170,6%	587,2	2,6%	307,7	817,8	165,8%
Air services	212,5	587,2	176,4%	572,9	2,5%	293,2	794,0	170,8%
On-board sales	10,2	15,4	51,0%	14,3	7,7%	14,5	23,8	64,6%
Gross profit	-6,0	68,7	-1241,5%	-14,3	-	-66,2	46,5	-170,3%
Air services	-8,5	68,4	-904,0%	-17,8	-	-69,6	44,2	-163,6%
On-board sales	2,5	0,4	-85,9%	3,5	-89,9%	3,4	2,3	-31,1%
EBITDA MSSF 16	44,9	112,5	150,4%	27,8	304,7%	27,3	130,6	379,3%
EBIT MSSF 16	-8,4	58,6	-795,5%	-26,5	-	-75,9	22,4	-129,5%
Profit before tax	25,4	-38,5	-251,7%	-46,7	-17,5%	-116,7	-120,7	3,4%
Net profit	19,5	-31,0	-259,3%	-35,9	-13,5%	-96,8	-99,7	3,0%
Gross margin	-2,7%	11,4%		-2,4%		-21,5%	5,7%	
EBITDA MSSF 16 margin	20,2%	18,7%		4,7%		8,9%	16,0%	
EBIT MSSF 16 margin	-3,8%	9,7%		-4,5%		-24,7%	2,7%	
Net margin	8,8%	-5,2%		-6,1%		-31,4%	-12,2%	

Source: BDM S.A., company

- In 2Q'22, the group generated PLN 215.1 million in revenues, which means an increase by approx. 170.6% y / y. The significant increase in revenues compared
 to 2021 was related to the ending Covid-19 pandemic. The contracting process in 2022 suggests that Poles willingly return to planning holidays abroad after
 the restrictions are lifted.
- In the discussed period, the cost of sales increased by 133.4% y/y to the level of PLN 533.9 million, and the main factor affecting the higher level of costs compared to the corresponding period of the previous year is primarily the increase in the costs of materials and energy consumption (+243.1% y/y) due to the greater number of air operations performed.
- The gross result on sales of the company amounted to PLN 68.7 million (vs PLN -6.0 million in 2Q'21).
- At the IFRS16 EBITDA level, Enter Air reported a profit of PLN 112.5m (+ 150.4% y/y).



ANALYST COMMENT – **ENTER AIR**Q2'22 RESULTS

2022/10/03, 12:55 CEST

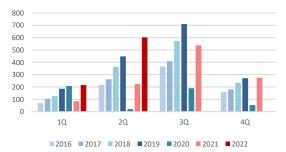
- The company's financial balance amounted to PLN -95.4 million (of which PLN -74.7 million were foreign exchange differences from the balance sheet valuation). In addition, the result was burdened with a loss on the result of the settlement of entities accounted for using the equity method (PLN -1.7 million applies to Chair Airlines AG).
- In the reporting period, the company generated a net profit of PLN -31.0m vs. PLN 19.5m of net profit in Q2'21.
- In the area of air services, the company achieved PLN 587.6 million of turnover (+ 176.4% y/y), and in the part of in-flight sales, PLN 15.4 million (+ 51.0% y/y).
- In the discussed period, cash flow from operating activities amounted to PLN 209.2 million (compared to PLN 67.4 million in the previous year), CF investment = PLN -1.4 million, and CF financial = PLN -131.7 million. At the end of June 22, the group had PLN 284.0m in cash (+ PLN 81.8m q/q).
- At the end of June 22, the average employment was 520 people vs 436 in 2021.
- With effect as at August 31, 2022, preferential loans for the total amount of PLN 57.0 million were canceled.
- The Group signed subsequent annexes changing the lease agreements, which mainly concerned changes in the schedules and rules of the company in the method of calculating lease payments during the COVID-19 pandemic. The agreements are designed to reduce the financial burden for the group in the period when the sales revenues are significantly lower. Payments to lessors in 2H'22 and 2023 are estimated at PLN 135 million (\$ 30 million) and PLN 262 million (\$ 59 million), respectively.
- "During the crisis, foreign customers no longer look at the carrier's origin, but at the price for the service, and because we are a low-cost carrier, we now have an advantage over foreign competition and we win many tenders with lower prices and higher quality of services. On the charter market, what matters is the speed of operation, flexibility and reliability of the service. And these elements are our flagship features "- Grzegorz Polaniecki, member of the board of Enter Air.
- In line with the company's expectations, the summer season was operationally better than the record-breaking years before the pandemic. In the summer season, the company used the entire available fleet of 25 aircraft (23 Boeing 737-800 aircraft and 2 737 MAX 8 aircraft) and two additional wetlease aircraft.

Results in previous quarters [mln PLN]

	1Q'19	2Q'19	3Q'19	4Q'19	1Q'20	2Q'20	3Q'20	4Q'20	1Q'21	2Q'21	3Q'21	4Q'21	1Q'22	2Q'22
Sales	185,2	447,8	710,5	271,1	207,1	20,6	189,3	53,6	85,0	222,7	536,9	275,7	215,1	602,6
Air services	176,7	434,2	689,4	259,6	199,9	20,4	183,1	49,9	80,7	212,5	515,2	261,6	206,8	587,2
On-board sales	8,5	13,6	21,1	11,5	7,3	0,1	6,2	3,6	4,3	10,2	21,6	14,2	8,4	15,4
Gross profit	27,7	72,5	157,4	-45,5	9,5	-83,2	27,2	-77,9	-60,2	-6,0	155,5	-37,2	-22,2	68,7
Air services	25,5	69,4	153,6	-45,4	7,7	-82,9	26,5	-79,1	-61,0	-8,5	150,8	-40,3	-24,2	68,4
On-board sales	2,2	3,2	3,7	-0,1	1,8	-0,3	0,8	1,1	0,9	2,5	4,7	3,0	2,0	0,4
EBITDA MSSF 16	66,5	110,8	199,9	-35,4	45,4	-44,6	50,2	-27,2	-17,7	44,9	206,1	-24,5	18,1	112,5
EBIT MSSF 16	20,2	61,7	149,0	-62,4	2,1	-90,0	11,9	-74,5	-67,5	-8,4	146,5	-84,7	-36,2	58,6
Profit before tax	-11,0	66,8	70,4	-18,4	-94,7	-66,0	32,9	-60,2	-142,1	25,4	92,5	-116,9	-82,2	-38,5
Net profit	-9,0	54,0	59,5	-19,5	-77,0	-56,0	34,9	-56,0	-116,3	19,5	75,6	-96,0	-68,7	-31,0
Gross margin	15,0%	16,2%	22,1%	-16,8%	4,6%	-404,8%	14,4%	-145,5%	-70,8%	-2,7%	29,0%	-13,5%	-10,3%	11,4%
EBITDA MSSF 16 margin	35,9%	24,7%	28,1%	-13,1%	21,9%	-216,8%	26,5%	-50,7%	-20,8%	20,2%	38,4%	-8,9%	8,4%	18,7%
EBIT MSSF 16 margin	10,9%	13,8%	21,0%	-23,0%	1,0%	-437,6%	6,3%	-139,1%	-79,4%	-3,8%	27,3%	-30,7%	-16,8%	9,7%
Net margin	-4,9%	12,1%	8,4%	-7,2%	-37,2%	-272,4%	18,5%	-104,6%	-136,8%	8,8%	14,1%	-34,8%	-31,9%	-5,2%

Źródło: BDM S.A., company

Quarterly sales [mln PLN]



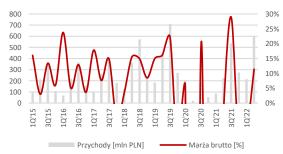
Źródło: Dom Maklerski BDM S.A., company

Quarterly EBITDA [mln PLN]*



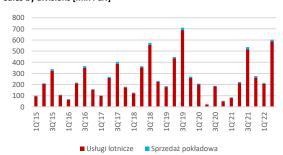
Źródło: Dom Maklerski BDM S.A., company; *according to IFRS 16 from '19

Gross margin and sales [%]



Źródło: Dom Maklerski BDM S.A., company

Sales by divisions [mln PLN]



Źródło: Dom Maklerski BDM S.A., company



ANALYST COMMENT – ENTER AIR O2'22 RESULTS

2022/10/03, 12:55 CEST

RESEARCH DEPARTMENT:

Maciej Bobrowski

Director

tel. (032) 208 14 12

e-mail: maciej.bobrowski@bdm.pl

strategy, industry, media/entertainment, TMT

Krzysztof Pado

Deputy Director

Investment Adviser

tel. (032) 208 14 35

e-mail: krzysztof.pado@bdm.pl

oil&gas, construction, building materials, real estate

Krzysztof Tkocz

Analyst

tel. (032) 208 14 38

e-mail: krzysztof.tkocz@bdm.pl

gaming

Anna Madziar

Junior analyst

tel. (032) 208 14 35

e-mail: anna.madziar@bdm.pl

Kajetan Sroczyński

Junior analyst

tel. (032) 208 14 38

e-mail: kajetan.sroczynski@bdm.pl

Explanations of terminology:

EBIT - earnings before interest and tax

EBITDA — earnings before interest, taxes, depreciation, and amortization Net debt – interest bearing debt minus cash and equivalents

WACC - weighted average cost of capital

CAGR - cumulative average annual growth

EPS - earnings per share

DPS - dividend per share

CEPS - net profit plus depreciation per share

 ${\sf EV-market\ capitalization\ plus\ interest\ bearing\ debt\ minus\ cash\ and\ equivalents}$

EV/S – market capitalization / sales

EV/EBITDA – EV / sales

P/EBIT – market capitalization / EBIT

MC/S — market capitalization / sales P/E — market capitalization / net profit

P/BV — market capitalization / book value

 $\ensuremath{\text{P/CE}}$ - market capitalization / net profit plus depreciation

ROE – net profit / equity

ROA - net income / assets

Gross margin - gross profit on sales / sales

EBITDA margin – EBITDA / sales

EBIT margin – EBIT / sales
Net margin – net profit / sales

Explanation of ratings:

Buy-we believe that the security will reach the target price in the recommended period, which significantly exceeds the current market price (at least + 15%);

Accumulate – we believe that the security will reach the target price in the recommended period, which exceeds the current market price (in the range of +5 to + 14.99%);

Hold – we believe that a security in the recommended period will fluctuate around the target price, which is close to the current market price (in the range from -4.99% to + 4.99%);

Reduce-we believe that the security will reach the target price in the recommended period, which is lower than the market price (range of decline from 5% to 14.99%);

Sell – we believe that a security in the recommended period will reach the target price, which is significantly

lower than the market price (suggested erosion of the value exceeds 15%).

Target price – the theoretical price which, in our opinion, should reach a security in the recommended period; This price is the result of the company's value (eg based on DCF, comparative and other valuations), market conditions and the industry as well as other factors subjectively considered by the analyst.

Recommendations made by BDM are binding for 12 months from the issue date or until the target level is reached, unless they are updated during this period of time.

INSTITUTIONAL SALES DEPARTMENT:

Leszek Mackiewicz

Director

tel. (022) 62-20-848

e-mail: leszek.mackiewicz@bdm.pl

Tomasz Ilczyszyn

tel. (022) 62-20-854

e-mail: tomasz.ilczyszyn@bdm.pl

Maciej Fink-Finowicki

tel. (022) 62-20-855

e-mail: maciej.fink-finowicki@bdm.pl

Piotr Komorowski

tel. (022) 62-20-851

e-mail: piotr.komorowski@bdm.pl

Ratings	and	price	targets	history:

rating	target	rating	target price	report date	(hour)	price	WIG
Accumulate	25,3	Buy**	41,6	11.07.2022*	08:00 CET	22,9	54 611
Buy**	41,6	Hold	41,8	07.10.2021*	07:00 CEST	32,5	71 789
Hold**	41,8	Buy	28,3	13.05.2021*	07:00 CEST	41,2	62 214
Buy**	28,3	Accumulate	37,1	22.10.2020*	07:00 CEST	20,2	47 912
Accumulate**	37,1	Buy	52,2	12.06.2020*	08:00 CEST	33,6	51 487
Buy**	52,2	Buy	48,4	11.12.2019*	10:40 CEST	44,4	55 530
Buy**	48,4	Accumulate	41,0	09.10.2019*	14:35 CEST	37,5	56 233
Accumulate**	41,0			26.07.2019*	13:57 CEST	36,2	60 151

^{*} The report was prepared by Dom Maklerski BDM at the request of the WSE as part of the Exchange's Analytical support Programme. **- the author of reports on Enter Air in the years 2019-2021 was Adrian Górniak

Distribution of BDM's recommendations in Q3'22*:

, distribution of BDM's recommendations for the companies which BDM has supplied with investment banking services within the last 12 months

	number	%	number	%
Buy	3	60%	2	100%
Accumulate	2	40%	0	0%
Hold	0	0%	0	0%
Reduce	0	0%	0	0%
Sell	0	0%	0	0%

^{*} detailed list of all analytical reports (recommendations) published by BDM during the last 12 months and information on the numbers of issuers to which BDM has supplied services of investment firms set out in Sections A and B of Annex I to Directive 2014/65/EU is included in a cyclical "Monthly Report" or at www.bdm.pl



ANALYST COMMENT – ENTER AIR O2'22 RESULTS

2022/10/03, 12:55 CEST

A Legal note:

This report (hereinafter also referred to as an analysis, a document) has been prepared in compliance with Regulation (EU) No. 596/2014 of the European Parliament and of the Council of 16 April 2014 (on

market abuse), Commission Delegated Regulation (EU) 2016/958 and Commission Delegated Regulation (EU) 2017/565.

The report constitutes an investment research within the meaning of art. 36 §1 of Commission Delegated Regulation (EU) 2017/565.

The report has been prepared by Dom Maklerski BDM S.A. (hereinafter BDM S.A.) within the Exchange Analytical Coverage Support Programme (https://www.gpw.pl/gpwpa). BDM S.A. is a party to the "Agreement on the provision of analytical report services" concluded with the Warsaw Stock Exchange Company ("GPW"), on the basis of which BDM provides services of analytical coverage of the Issuer for the term of the Agreement. Under the agreement BDM obtains remuneration from GPW. All materials prepared by BDM within the framework of co-operation are available at https://www.bdm.pl/program-wsparcia-pokrycia-analitycznego-gpw

The report has been prepared and made available for distribution by BDM.

GPW shall be a copyright holder to this report from the date of its publication. The report can be published and made available without limitation by GPW through any mass communication media as decided by GPW.

This report does not constitute an investment, legal, accounting advice or any other, and BDM shall not be responsible for damages arising from or connected with the use of the data presented in the report or the use of any elements of the report by recipients. The report or any copy of it cannot be disseminated, directly or indirectly, in the United States, Canada, Australia or Japan, or transmitted to citizens or residents of a state where its distribution can restricted by law, which does not limit the possibility of publishing the report on internet websites of the Issuer, BDM or GPW. Persons who disseminate this document should be aware of the necessity to comply with such restrictions.

The document can be intended for professional or institutional customers of BDM as well as for other BDM qualified customers entitled to receive general recommendations based on agreements for brokerage services. This report can also reach other entitites through media distribution channels based on a decision of the manager of the analysis department. The fact that a recipient has obtained this report does not mean that he shall be treated as a BDM customer. The compilation cannot be published or copied without a prior written consent of BDM.

Persons who will receive this report and who are not professional customers or qualified investors should consult an independent financial advisor before making any investment decision based on this analysis in order to obtain any necessary and crucial explanations concerning the contents of this analysis.

To prepare this analytical report BDM has not considered individual needs or situations of customers. BDM is not obliged to guarantee that a financial instrument or financial instruments covered by this

report are appropriate for a given investor.

Opinions of an analyst and any recommendations included in this report neither constitute an investment, legal, accounting or tax advice or a statement that any investment strategy is adequate or

appropriate because of individual circumstances concerning the customer, nor constitute personal recommendation.

The analysis is for information purposes only and does not constitute an advertisement or an offer or an invitation to subscribe or purchase financial instruments.

An investor should be aware that each investment decision in the capital market is subject to numerous risks that finally can result in a financial loss suffered by him. The return rate on individual investments can fluctuate depending on various factors beyond the control of the investor. Therefore, a customer who makes a single investment decision should not only check currency and correctness of individual assumptions made by the analyst in the report but also to have an independent assessment and own analysis (also based on scenarios other than the ones presented in the report) taking into consideration the level of acceptable risk. When deciding on activity on the capital market the Investor should take into consideration the fact that the investment portfolio structure (diversification of investment through possessing more than one financial instrument) can reduce risk exposure to an individual instrument bringing a negative rate of return in a given period. At the same time, however, it can lead to limitation of a positive rate of return the investor could achieve in the case of a single financial instrument in a given time period. The investor should be aware that the investment portfolio structure and any investment strategy for the stock market do not guarantee the achievement of a positive rate of return and do not protect him against final loss.

For the first time this report has been made available to the public on 03.10.2022 (12:55 CEST). Date of preparing the report is the date of making it accessible. Before the recommendation was made

accessible, information included in it had been confidential.

The prices of the financial instruments listed in the document have been taken from the real-time pricing as provided by Bloomberg. Data concerning financial instrument prices used in the report could be loaded to 24 hours before the moment of completing the report.

Detailed list of all analytical reports (recommendations) published by BDM during the last 12 months is included in a cyclical "Monthly Report".

In the opinion of BDM this report has been prepared observing principles of methodological correctness and objectivity on the basis of sources available to the public which BDM considers reliable. The sources of information used in recommendation are all data related to financial instruments concerned and available to an analyst, including current and periodic reports of the company, current and periodic reports of entities used for comparative valuation, business reports, press releases and other. However, BDM S.A., in no case, guarantees the accuracy and completeness of this report, in particular should sources on the basis of which the report was prepared prove to be inaccurate, incomplete or not fully consistent with the facts. The forecasts presented in the report are solely based on the analysis made by BDM without consultations with companies or other entities and are based on a number of assumptions which could prove to be wrong in the future. BDM does not guarantee that the presented

Recommendations made by BDM are binding for 12 months from the issue date or until the target level is reached, unless they are updated during this period of time

Any opinions, forecasts or estimates made in the report are merely an expression of analyst assessment as of the day of preparation of the report and at any moment they can be changed without notice. BDM does not guarantee that the opinions or assumptions made by an analyst/analysts and included in this report are compatible with other analysis prepared by BDM. BDM updates issued recommendations depending on the market situation and analyst assessment, and the frequency of such updates is not defined.

According to BDM this report has been made with due diligence and reliability. However, BDM shall not be held liable for any damages incurred as a result of decisions made on the basis of information

included in this report.

The report was not transferred to the issuer prior to its publication.

An analyst (analysts) preparing this document receives a fixed remuneration and the BDM Management Board has the right to grant them additional remuneration. Additional remuneration may indirectly depend on the results of other services offered by BDM, including investment banking services, but it shall not depend directly on financial results resulting from other services, including financial banking, which have been or could have been reached by BDM.

The investor should assume that BDM employees or proxies or shareholders may hold long or short positions in the issuer's shares or other financial instruments related to the issuer's shares; this particularly

concerns the situation of holding not more than 5% of the capital, and they may also carry out transactions on them as proxies.

Each of the above-mentioned persons could carry out transaction relating to the financial instruments concerned prior to this publication. At the same time, however, the instruments concerned are entered in the restrictive list for employees of the Analysis Department immediately at the start of work on the report.

We have not identified significant conflicts of interest between BDM and persons associated with BDM and the financial instrument issuer. If a conflict of interest arises BDM shall manage it by applying the

- principles defined in the "Policy of management of conflicts of interest at the BDM S.A.". We point out that as for 03.10.2022:

 BDM states and assures that BDM is not involved financially in financial instruments of the Issuer.

 - BDM is not a holder of net long or short positions exceeding the threshold of 0,5 % of the total issued share capital of the issuer,
 The person that participated in preparing recommendation is not a holder of net long or short positions exceeding the threshold of 0,5 % of the total issued share capital of the issuer,

 - The issuer does not hold shares exceeding 5 % of the BDM issued share capital, BDM is not a market maker or liquidity provider in the financial instruments of the issuer,
 - BDM has not been lead manager or co-lead manager over the previous 12 months of any publicly disclosed offer of financial instruments of the issuer;

 BDM is not a party to an agreement with the issuer relating to the provision of investment banking services pursuant to art. 69 §2 and 4 of the Act on Trading in Financial Instruments dated 25th July

 - BDM is not a party to an agreement with the issuer relating to the provision of investment banking services pursuant to section A and B od Annex I to the Directive 2014/65/EU of the European Parliament and of the Council (hereinafter the Directive 2014/65/EU).
 - BDM is a party to an agreement with the issuer relating to the production of the recommendation,
 - There is other significant financial interest that BDM or its related affiliates have in relation to the issuer of financial instruments*
 - There are no significant connections between BDM or its related affiliates and the issuer of financial instruments
 - The person affiliated with BDM who was involved in the preparation of recommendations did not receive or purchase the shares of the issuer, to whom the recommendation relates directly or indirectly, prior to public offering of such shares,
 The person affiliated with BDM who was involved in the preparation of recommendations declares that they respect internal regulations and are subject to organizational and technical solutions and
 - information barriers established by BDM to eliminate any conflicts of interest concerning recommendations and to avoid them,
 The person affiliated with BDM who was involved in the preparation of recommendations was not rewarded in any form by the issuer, to whom the recommendation relates directly or indirectly, or

was not directly connected with any possible transactions concerning services defined in art. 69 §2 and 4 of the Act on Trading in Financial Instruments dated 25th July 2005.

According to the best knowledge of the party recommending upon the publication of the report there are no other connections between BDM and the company described in this report that the party preparing this report would know of. However, the investor should be aware that the list disclosing conflicts of interest is long and that in the future there may occur situations leading to conflicts of interest which have not been identified or disclosed at the moment of publication of the report concerned. Especially, the investor should assume that BDM may submit an offer for services to a company or other companies mentioned in this report.

*BDM is a party to the "ANALYTICAL REPORT PREPARATION AGREEMENT" concluded with the WSE. BDM is subject to supervision by the Polish Financial Supervision Commission

This document is a summary of a full version of the report prepared in Polish. In case of any disputes the Polish version shall prevail.